

### LD3141A/B Series - 0.31 inch Four Digit 7 Segment LED Display



ATTENTION
OBSERVE PRECAUTIONS
FOR HANDLING
ELECTROSTATIC
DISCHARGE
SENSITIVE
DEVICES



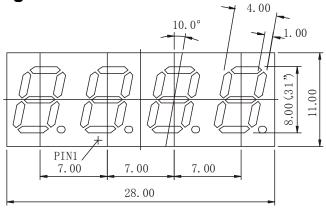
#### **Features**

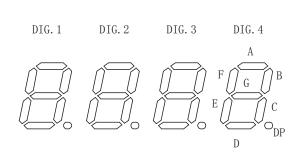
- 8.00 mm (0.31inch) digit high
- Excellent digit appearance
- Wide viewing angle
- Range of emitted colors
- I.C. compatible
- > Low power consumption
- White segment
- RoHS compliant

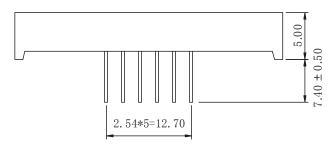
#### **Available options**

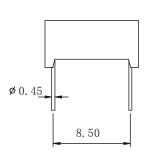
- Alternative emitting luminosity:
   Standard or high brightness version
- > Alternative emitted color
- Alternative segment color
- Alternative font
- Cropped terminal pins

## **.Package Dimensions**







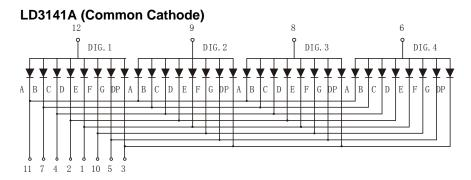


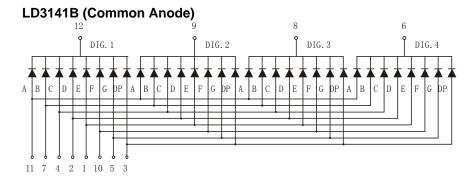
#### Notes:

- 1. All dimensions are in millimeters (inches), Tolerance is ± 0.25mm(0.01inch)unless otherwise noted.
- 2. Specifications are subject to change without notice.
- 3. The gap between the reflector and PCB shall not exceed 0.25mm



## Internal Circuit Diagram





# -Selection Guide (Ta = 25 °C)

| Four Digit 7 Segment LED Display, Digit Height:8.00mm(0.31 inch), External Dimensions: 28.00x11.00x5.00mm (L x W x H) |           |          |              |     |                                      |      |                         |      |  |  |  |  |  |
|---|-----------|----------|--------------|-----|--------------------------------------|------|-------------------------|------|--|--|--|--|--|
| Part No.  |           | Chip     |              |     | I <sub>V</sub> @I <sub>F</sub> =20mA |      | Iv@I <sub>F</sub> =20mA |      |  |  |  |  |  |
| Common  | Common    | Material | Color        | WLD | One Seg                              |      | One DP                  |      |  |  |  |  |  |
| Cathode   | Anode     | Waterial | Coloi        | WLD | Min.                                 | Тур. | Min.                    | Тур. |  |  |  |  |  |
| LD3141AUR   | LD3141BUR | AlGaInP  | Ultra Red    | 640 | 30                                   | 45   | 30                      | 45   |  |  |  |  |  |
| LD3141AUO   | LD3141BUO | AlGaInP  | Ultra Orange | 625 | 45                                   | 60   | 45                      | 60   |  |  |  |  |  |
| LD3141AUA   | LD3141BUA | AlGaInP  | Ultra Amber  | 605 | 30                                   | 45   | 30                      | 45   |  |  |  |  |  |
| LD3141AUY   | LD3141BUY | AlGaInP  | Ultra Yellow | 595 | 30                                   | 45   | 30                      | 45   |  |  |  |  |  |
| LD3141AUG   | LD3141BUG | AlGaInP  | Ultra Green  | 573 | 30                                   | 45   | 30                      | 45   |  |  |  |  |  |
| LD3141APG   | LD3141BPG | InGaN    | Pure Green   | 525 | 120                                  | 300  | 120                     | 300  |  |  |  |  |  |
| LD3141AUB   | LD3141BUB | InGaN    | Ultra Blue   | 470 | 30                                   | 45   | 30                      | 45   |  |  |  |  |  |
| LD3141AUW   | LD3141BUW | InGaN    | Ultra White  | \   | 100                                  | 120  | 100                     | 120  |  |  |  |  |  |
| Unit:   | \         | \        | \            | nm  | mcd                                  | mcd  | mcd                     | mcd  |  |  |  |  |  |



# **·Electrical Characteristics & Absolute Maximum Ratings**

| Color           |          | Elec                           | trical Chara | acteristics <sup>[1]</sup>  | Absolute Maximum Ratings <sup>[1]</sup> |                          |   |  |
|-----------------|----------|--------------------------------|--------------|-----------------------------|---|--------------------------|---|--|
|                 |          | Forward<br>Voltage@<br>IF=20mA |              | Reverse<br>Current<br>VR=5V | Power<br>Dissipation                    | DC<br>Forward<br>Current | Peak<br>Forward<br>Current <sup>[2]</sup> |  |
|                 |          | Тур.                           | Max.         | VK=5V                       |   | Current                  | Guireilt                                  |  |
| Ultra Red       | Per Seg. | 1.9                            | 2.6          | 30                          | 60                                      | 30                       | 100                                       |  |
|                 | Per DP   | 1.9                            | 2.6          | 30                          | 60                                      | 30                       | 100                                       |  |
| Ultra           | Per Seg. | 2                              | 2.6          | 30                          | 65                                      | 30                       | 100                                       |  |
| Orange          | Per DP   | 2                              | 2.6          | 30                          | 65                                      | 30                       | 100                                       |  |
| Ultra           | Per Seg. | 2                              | 2.6          | 30                          | 65                                      | 30                       | 100                                       |  |
| Amber           | Per DP   | 2                              | 2.6          | 30                          | 65                                      | 30                       | 100                                       |  |
| Ultra<br>Yellow | Per Seg. | 2                              | 2.6          | 30                          | 65                                      | 30                       | 100                                       |  |
|                 | Per DP   | 2                              | 2.6          | 30                          | 65                                      | 30                       | 100                                       |  |
| Ultra<br>Green  | Per Seg. | 2.1                            | 2.6          | 30                          | 75                                      | 30                       | 100                                       |  |
|                 | Per DP   | 2.1                            | 2.6          | 30                          | 75                                      | 30                       | 100                                       |  |
| Pure<br>Green   | Per Seg. | 3.5                            | 4            | 30                          | 110                                     | 30                       | 100                                       |  |
|                 | Per DP   | 3.5                            | 4            | 30                          | 110                                     | 30                       | 100                                       |  |
| Ultra Blue      | Per Seg. | 3.5                            | 4            | 30                          | 120                                     | 30                       | 100                                       |  |
|                 | Per DP   | 3.5                            | 4            | 30                          | 120                                     | 30                       | 100                                       |  |
| Ultra White     | Per Seg. | 3.5                            | 4            | 30                          | 120                                     | 30                       | 100                                       |  |
|                 | Per DP   | 3.5                            | 4            | 30                          | 120                                     | 30                       | 100                                       |  |
| Unit:           | \        | V                              | V            | uA                          | mW                                      | mA                       | mA  |  |

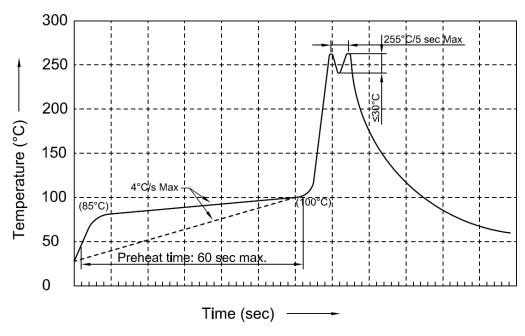
#### Notes:

<sup>1.</sup> At Ta = 25 °C.

<sup>2.</sup> Peak forward current at 1/10 Duty Cycle, 0.1ms Pulse.



## **Recommended Wave Soldering Profiles**

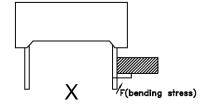


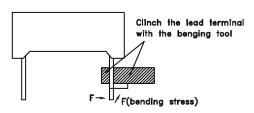
#### Notes:

- 1.Recommend pre-heat temperature of 105°C or less (as measured with a thermocouple attached to the LED pins) prior to immersion in the solder wave with a maximum solder bath temperature of 260°C.
- 3.Do not apply stress to the epoxy resin while the temperature is above 85  $^\circ\!\!\mathrm{C}.$
- 4. Fixtures should not apply stress on the component when mounting and soldering process.
- 5. More than one wave soldering is not allowed.

### Lead Forming

Bend the component leads by hand without proper tools is not allowed. The leads should be bent by clinching the upper part of the lead firmly such that the bending force is not exerted on the plastic body.

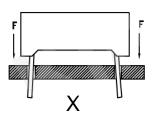


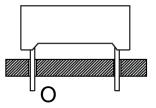




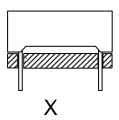
#### **Installation**

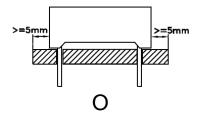
- 1. Do not apply stress to the lead terminals.
- 2. When inserting for assembly, ensure the terminal pitch matches the substrate board's hole pitch to prevent spreading or pinching the lead terminals.





The component shall be placed at least 5mm from edge of PCB to avoid damage caused excessive heat during wave soldering.





#### Storage

- The LEDs should be stored at temp.≤ 30°C &RH. ≤70% after being shipped from LITEKEY and the storage life limits are 3 months. If the LEDs are stored for 3 months or more, they can be stored for a year in a sealed container with a nitrogen atmosphere and absorbent material.
- 2. Please avoid rapid transitions in ambient temperature, especially in high humidity environments where condensation can occur.

## Soldering General Notes

- 1. Through-hole displays are incompatible with reflow soldering.
- 2. If components will undergo multiple soldering processes where the components may be subjected to intense heat, please check with LITEKEY for compatibility.

## ·Cleaning

- 1. Mild "no-clean" fluxes are recommended for use in soldering.
- 2. If cleaning is required, LITEKEY recommends to wash components enclosure with water only. Do not use organic solvents for cleaning, because they may damage the plastic parts. And the devices should not be washed for more than one minute.



#### Electrostatic Discharge(ESD)

- LEDs can be damaged by electrostatic discharge or surge current (EOS).
- An ESD wrist strap, ESD shoe strap or antistatic gloves must be worn whenever handling LEDs.
- 3. Grounded properly must be applied for all devices, equipment and machinery.
- Use ion blower to neutralize the static charge which might have built up on surface of the LEDs plastic lens as a result of friction between LEDs during storage and handling.

#### -Other

- 1. Above specification may be changed without notice. LITEKEY will reserve authority on material change for above specification.
- When using this product, please observe the absolute maximum ratings and the instructions for using outlined in these specification sheets. LITEKEY assumes no responsibility for any damage resulting from use of the product which does not comply with the absolute maximum ratings and the instructions included in these specification sheets.
- These specification sheets include materials protected under copyright of LITEKEY COMPANY LIMITED. Please don't reproduce cause by anyone to reproduce them without LITEKEY's consent.